A PRIME CROSS-DOCKED LOGISTICS FACILITY

360,926 SQ FT UNIT





Welfare



360,926 SQ FT OF PREMIUM LOGISTICS SPACE NOW AVAILABLE







C	1)
٦	C	J
Г	I.	1
C		
Г	T	1
-		-

	_		_	
(C		2	2
Ĵ	2		5	5
(C	_		3
i	đ	2	2	_
1	đ	2		
I	į.	ł		÷
	Ι.			
(۲			5
			-	1
1				1
I	P	1		1
2	_			-
l	C			1

τ	
Τ	
C	
\leq	
	1
Z	

G	
C	
Z	
<u> </u>	



BRISTOL 360 HAS BEEN BUILT TO THE HIGHEST STANDARDS

ACCOMMODATION SCHEDULE

	SQ FT	SQ M
Warehouse	337,912	31,393
Two Storey Offices	18,556	1,724
Hub Offices	4,160	386
Gatehouse	298	28
Total	360,926	33,531



C	1	D
	C	J
ľ	T	1
C)
		-
	I	1
	1	1

	_	
C		2
	-	Ξ
C		J
_		
	2	
_		
	2	
		ł
C		٦
-		2
		1
12		i
	۰.	ł
L		1
-		-

τ	
Τ	
C	
\leq	
	1
Z	

C	D
C	D
2	2
	2
2	2
_	





BUILT TO THE HIGHEST OF STANDARDS



C	1)
٦	C	J
Г	I.	1
C		
Г	T	1
-		-

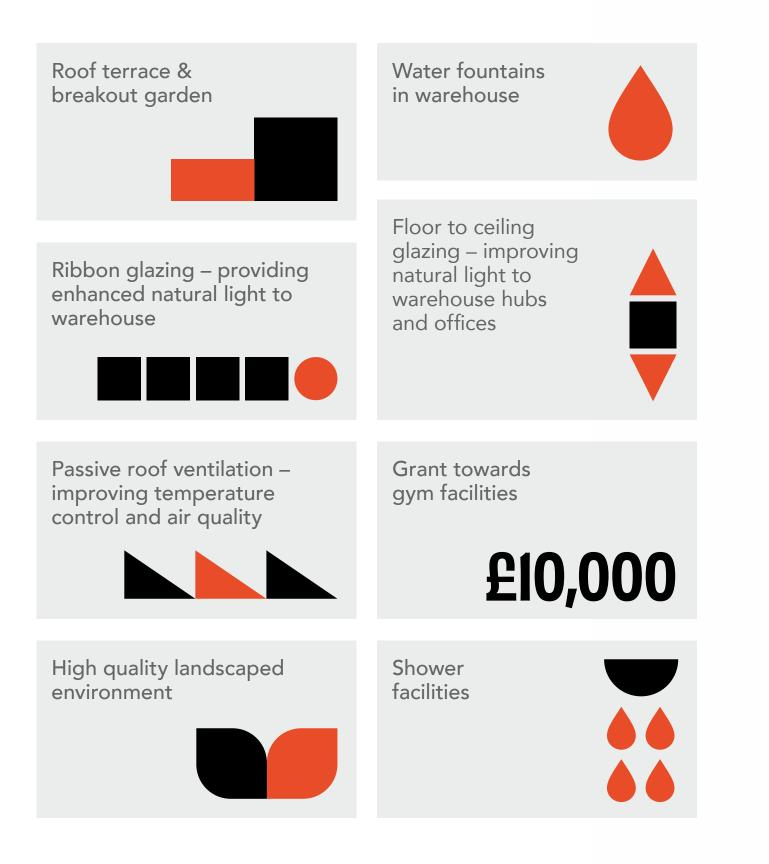
	_		_	
(C		2	2
Ĵ	2		5	5
(C	_		3
i	đ	2	2	_
1	đ	2		
I	į.	ł		÷
	Ι.			
(۲			5
			-	1
1				1
I	P	1		1
2	_			-
l	C			1

τ	
Τ	
C	
\leq	
	1
Z	

G	
C	
Z	
<u> </u>	



WELFARE ENHANCEMENTS



C	1)
٦	C	J
Г	I.	1
C		
Г	T	1
-		-

	_		_	
(C		2	2
Ĵ	2		5	5
(C	_		3
i	đ	2	2	_
1	đ	2		
I	į.	ł		÷
	Ι.			
(۲			5
			-	1
1				1
I	P	1		1
2	_			-
l	C			1

τ	
Τ	
C	
\leq	
	1
2	

G	
C	
Z	
<u> </u>	





A SUSTAINABLE FUTURE

The world's largest biomethane refuelling station has opened directly opposite Bristol 360 supporting major brands to reach net zero targets and cut costs.

100% of the fuel supplied by CNG Fuels is renewable and sustainable biomethane, sourced from food waste and approved under the Department for Transport's Renewable Transport Fuel Obligation (RTFO) scheme.

Renewable biomethane is the lowest carbon and most cost-effective alternative to diesel for HGVs, cutting greenhouse gas emissions by up to 90% and reducing lifetime vehicle costs by 30%-40%.

Existing CNG Fuels customers using the site include, Amazon, DHL, Royal Mail, Lidl, Waitrose and Warburtons.

C	1)
	C	J
ľ	T	1
C)
	Г	1
2		
Γ	T,	1
C	_	J

	_		_	
(C		2	2
Ĵ	2		5	5
(C	_		3
i	đ	2	2	_
1	đ	2		
I	į.	ł		÷
	Ι.			
(۲			5
			-	1
1				1
I	P	1		1
2	_			-
l	C			1

τ	
Τ	
C	
\leq	
	1
2	

G	
C	
Z	2
	ł
P	
G)
	ł



0.2	miles to rail freight terminal	0.5	miles to M49 junction
4.3	miles to St Andrews Road Station	5.0	miles to M48 (J1)
5.1	miles to the Port of Bristol	6.2	miles to M5 (J18A)/M49
8.4	miles to M4/M5 intersection	9.0	miles to Bristol Parkway Station
12.5	miles to Bristol City Centre	16.0	miles to Bristol Airport



C		
	C	
ľ	Ţ	1
C		
		i
-		ê
ŗ	Ţ	1
C		

C)
(
		2
	2	
C		2
ř	T	1
Ċ		j

τ	
Τ	
C	
\leq	
	1

G	
C	
Z	2
	ł
P	
G)
	ł



AS THE SOUTH WEST GATEWAY, BRISTOL IS A DESTINATION OF INTERNATIONAL SCALE WITH MULTIMODAL CONNECTIVITY BY ROAD, RAIL, SEA AND AIR.



M49

The new M49 junction (J1) provides enhanced access to Bristol 360 and the wider UK motorway network.



AVONMOUTH DOCK

Royal Edward Dock, also known as Avonmouth Dock, is located on the North side of the River Avon, at its confluence with the Severn estuary.



AVONMOUTH RAIL FREIGHT TERMINAL

A crucial rail freight hub for Bristol and the UK. It is an inland Railport approximately nine miles North-West of Bristol City.



BRISTOL AIRPORT

The commercial airport serving the city of Bristol and the surrounding area handling around 8.7 million passengers annually.



ROYAL PORTBURY DOCKS

As a global gateway, Royal Portbury Dock handles a wide range of cargo activity with multiple and frequent global connections. With its deep-water capacity it can accommodate some of the largest container ships in the world.



BRISTOL PARKWAY

On the South Wales Main Line, in the northern suburbs of the Bristol conurbation. Just 112 miles (90 minutes) from London Paddington.



C .)
С	J
IT.	
G	
<u> </u>	
П	
	J

C)
C		
2	2	2
2		2
Г С		
		í
5	I	1
C		

	1
Σ	j
C	
\leq	
	1
Z	

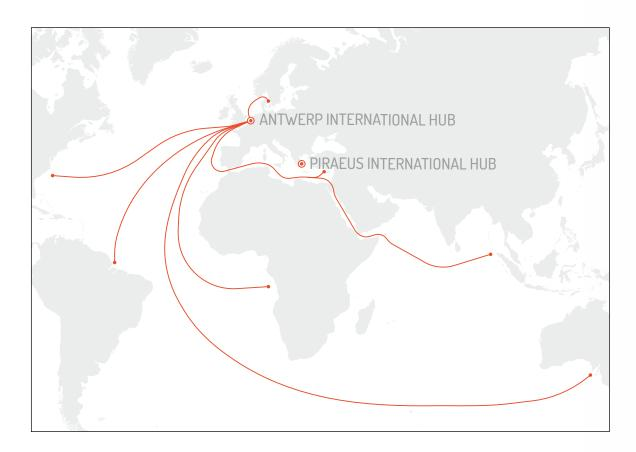
G	
C	
Z	2
	ł
G	
	ł



BRISTOL PORT'S GLOBAL GATEWAY CONNECTIONS

The Bristol Ports are an international gateway for British farmers. They are one of the UK's largest ports for imports and exports for a variety of goods. Products exchanged here include perishable and non-perishable goods, wines, automobiles, and machinery.

Antwerp & Piraeus' global connections





C		
	C	
ľ	Ţ	1
C		
		i
-		ê
ŗ	Ţ	1
C		

C)
C		
2	2	2
2		2
Г С		
		í
5	I	1
C		

τ)
7)
C	
\leq	
П	1
Z	

C	D
C	D
2	2
	2
2	2
_	





NEW M49 JUNCTION PROVIDING ENHANCED CONNECTIVITY

Bristol is a fast growing and prosperous city serving c.1 million people within a 30 minute drive.

Connectivity will be further enhanced following the opening of the new Junction 1 of the M49 motorway, which is within 1 mile of the site. The junction is built and is set to open once the 200-metre link road to the estate has been completed.

C		
	C	
ľ	Ţ	1
C		
		i
-		ê
ŗ	Ţ	1
C		

_		
C	2	J
C		
\geq	2	
2	2	
	-	
2		
П		1
C		
_		í
_		
C		J

τ)
7)
C	
\leq	
П	1
Z	

G	
C	
Z	
<u> </u>	



DUE TO ITS STRATEGIC LOCATION, OFFERING CONNECTIVITY, SCALE AND ACCESSIBILITY, CENTRAL PARK ALREADY DELIVERS SIGNIFICANT SUPPLY CHAIN EFFICIENCIES FOR MULTIPLE LOGISTIC OPERATORS



PROVEN

Central Park has established itself as the premier logistics location in the South West. This is demonstrated by the number of major companies that have invested in the area, such as Amazon, The Range, Lidl, DHL, Tesco and Davies Turner. etworkRail

M49 #



U.	
τ	J
	1
G	
-	
_	ŝ
	1

(C		
(C		
1		2	
-			
1		2	
		1	1
(C		
1			ł
		1	1
Į	C		J



G	
C	
Z	
	2
S	



SUCCESS **STORIES**

We have the ability to work flexibly with our customers to deliver the perfect logistics solutions to suit their business needs, and we have the track record to prove it.

"We selected Mountpark because of their collaborative approach to designing and constructing a fit-to-purpose building, one that would support our long-term strategy within our desired timeline. Mountpark proved themselves to be the perfect delivery partner throughout the entire process and demonstrated an ability to make very quick decisions to ensure a streamlined process from inception to delivery."

VF Corporation, May 2020

"The Delivery Group handles over a billion items a year and as we continue to grow, this new distribution hub will help us to handle increasing demand for our services both nationally and internationally. We needed to get this new operation up and running in a short timescale and Mountpark has been very helpful in accommodating us."

The Delivery Group, Oct 2019



Mountpark Bardon Phase II, VF Unit





C,	
T	
	1
G	
-	ï
_	i
	1

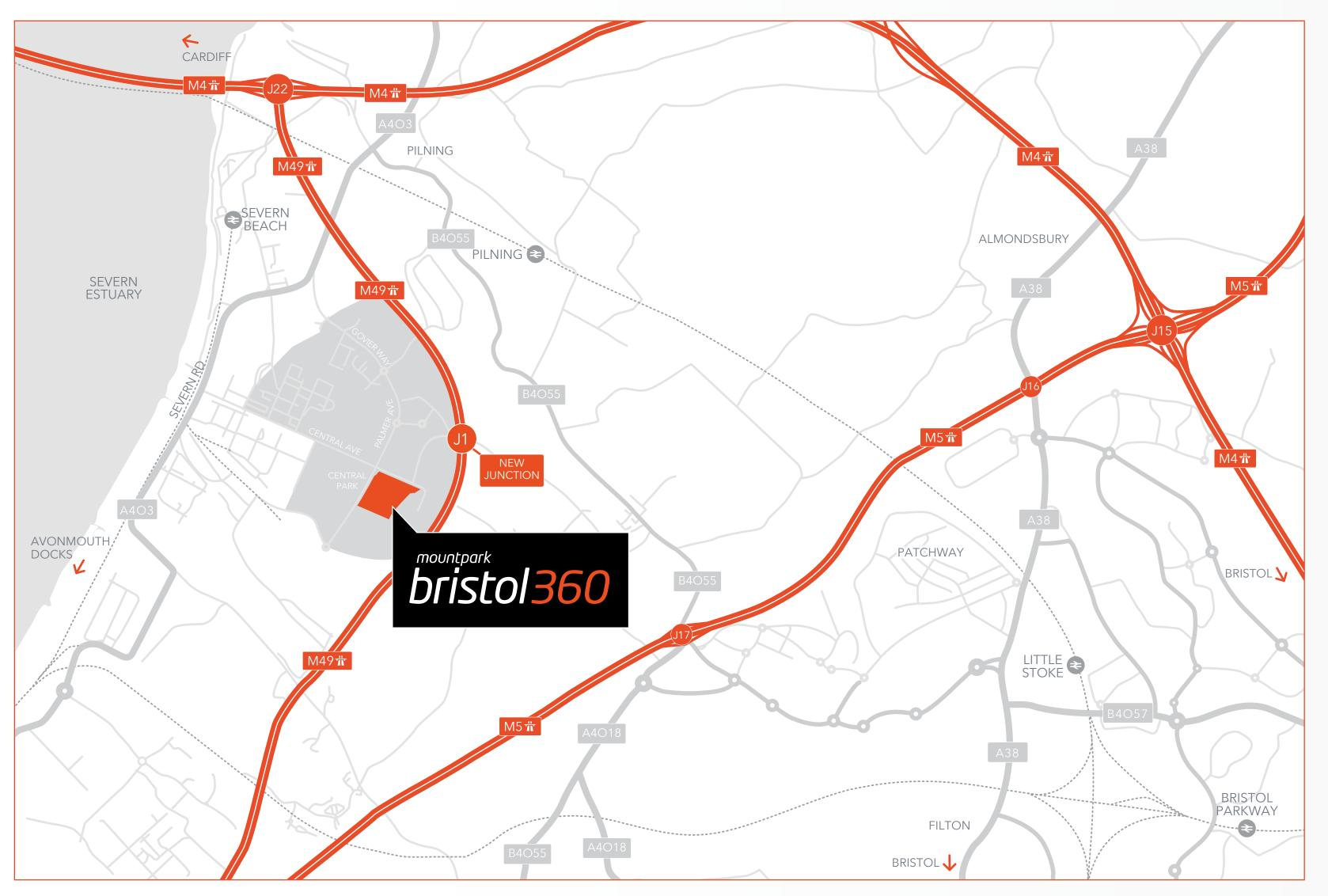
	5
\subseteq	2
\mathbf{Z}	
Z	
П	1
G	
	1
	1
	J



G	
C	
Z	
5	1
	1



MOUNTPARK BRISTOL 360, CENTRAL PARK, BRISTOL, BS35 4DJ



Mountpark under which particulars are issued: Mountpark for themselves and for the vendors or lessors of this property whose agents they give notice that: (i) the particulars are set out as a general outline only for guidance of intended purchasers or lessors, and do not constitute nor constitute part of, an offer or contract; (ii) all descriptions, dimensions, reference to condition and necessary permissions for use and occupation, and other details are given without responsibility and any intending purchasers or tenants should not rely on them as statements or representations of fact but must satisfy themselves by inspection or otherwise as to the correctness of each of them; (iii) no person in the employment of Mountpark has any authority to make or give any representation or warranty whatever in relation to this property. Photographs are indicative only. All dimensions are approximate. August 2023.

Please request more information by contacting the below:

bristol360@mountpark.com

Rach Clarke 07725 220 450 **Development Director**

Tom Kilmister 07468 707 631 Senior Development Director

Developer:

Mountpark Bristol 360 is a development by Mountpark Logistics EU Sarl, the European Logistics Development Company owned by:

က
D
C
Π

	_		_	
(C			
(C)
		1		,
1				
ī		2	2	2
I	ľ	1		1
(C			
1				l
		1		1
Į	C			J

τ	
τ	
C	
\leq	
П	1
Z	



